



# East Capital Global Emerging Markets Sustainable A EUR / LU0212839673 / A0NETW / East Capital AM

Last 09/06/2024 <sup>1</sup>	Region	Branch			Type of yield	Туре	
447.83 EUR	Emerging Markets	Mixed Secto	rs		reinvestment	Equity Fund	d
■ East Capital Global Emerging ■ Benchmark: IX Aktien Emerging		2023	2024	55% 50% 45% 40% 35% 30% 25% 20% 15% -5% -10% -15% -20% -25%	Risk key figures SRI 1  Mountain-View Fund  A A A A A  Yearly Performal 2023 2022 2021 2020 2019	Δ	5 6 7  EDA <sup>3</sup> 78  +3.61% -14.85% +3.78% +21.62% +27.72%
Master data		Conditions			Other figures		
Fund type	Single fu	nd Issue surcharge		5.00%	Minimum investment		UNT 0
Category	Equ	ty Planned administr. fe	ee	0.00%	Savings plan		-
Sub category	Mixed Sector	rs Deposit fees		0.00%	UCITS / OGAW		Yes
Fund domicile	Luxembou	rg Redemption charge		0.00%	Performance fee		0.00%
Tranch volume	(08/26/2024) EUR 11.60 m	II. Ongoing charges		-	Redeployment fee		0.00%
Total volume	(07/04/2024) EUR 293.53 m	II. Dividends			Investment comp	oany	
Launch date	5/9/20	05				Ea	ast Capital AM
KESt report funds	1	lo			11, rue Sainte	e-Zithe, L-2763	, Lumxemburg
Business year start	01.0	1.					Luxembourg
Sustainability type	Ethics/ecolo				http://www.e	astcapital.com	
Fund manager	Peter Elam Håkansso	on					
Performance	1M	6M YTD	1Y		2Y 3Y	5Y	Since start
Performance	+6.37% +5	.50% +11.39%	+11.28%	+2.9	6% -6.09%	+34.67%	+347.83%
Performance p.a.	-		+11.25%	+1.4	7% -2.07%	+6.13%	+8.06%
Sharpe ratio	6.35	0.49 0.96	0.57	-0	.14 -0.37	0.15	0.22
Volatility	16.31% 15	.76% 14.33%	13.66%	13.8	8% 14.95%	17.33%	20.66%
Worst month	2	.27% -2.27%	-3.58%	-9.9	3% -9.93%	-17.33%	-21.06%
Best month	- 5	.36% 7.73%	7.73%	7.7	3% 7.73%	10.91%	16.48%
Maximum loss	-2.17% -10	.71% -10.71%	-10.71%	-14.2	3% -22.31%	-31.68%	-

Austria, Germany, Switzerland, Luxembourg


<sup>1</sup> Important note on update status: The displayed date refers exclusively to the calculation of the NAV.
2 The Mountain-View Data Fund Rating calculates a computative ranking for funds using yield, volatility and trend data. For more information visit MVD Funds Rating
3 Displays the Ethical-Dynamical Ratio calculated according to standard criteria. The maximum value is 100. For more information visit EDA






## East Capital Global Emerging Markets Sustainable A EUR / LU0212839673 / A0NETW / East Capital AM

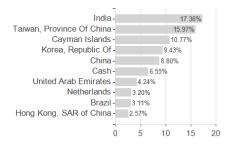
#### Assessment Structure



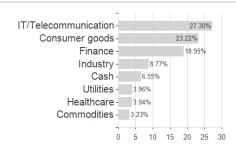
## Largest positions



Countries Branches Currencies



20



100

