



## Nordea 1 - Global Stable Equity Fund - Euro Hedged - E - EUR / LU0278530729 / A0LGS5 / Nordea Inv. Funds

Last 09/03/20241	Region	Branch			Type of yield	Type	
22.11 EUR	Worldwide	Mixed Sectors			reinvestment	Equity Fund	d
■ Nordea 1 - Global Stable Equ ■ Benchmark: IX Aktien Welt EU	RR	A	A COMMINISTRATION OF THE PROPERTY OF THE PROPE	35% 30% 25% 20% 15% 10% 5% 0% -5% -10% -15%	Risk key figures SRI 1  Mountain-View Funct A A A A A  Yearly Performa 2023 2022 2021 2020 2019	Δ	5 6 7  EDA <sup>3</sup> 67  +7.87%  -8.12%  +19.72%  -3.86%  +17.87%
2020	2021 2022	2023	2024	-25%			
Master data		Conditions			Other figures		
Fund type	Single fur	d Issue surcharge		0.00%	Minimum investment	t	UNT 0
Category	Equi	ty Planned administr. fee		0.00%	Savings plan		-
Sub category	Mixed Secto	Deposit fees		0.00%	UCITS / OGAW		Yes
Fund domicile	Luxembou	Redemption charge		0.00%	Performance fee		0.00%
Tranch volume	(09/03/2024) EUR 24.70 m	II. Ongoing charges		-	Redeployment fee		0.00%
Total volume	(09/03/2024) EUR 599.65 m	II. Dividends			Investment comp	oany	
Launch date	3/5/200	07				Nord	dea Inv. Funds
KESt report funds	<u> </u>	lo			562, Rue de	Neudorf, 2017	, Luxembourg
Business year start	01.0	<u>1.</u>					Luxembourg
Sustainability type		-				https://v	www.nordea.lu
Fund manager	Stable Equities / Multi Assets Tea		427		ov. ov.	<b>5</b> \/	0:
Performance	1M	6M YTD	1Y		2Y 3Y	5Y	Since start
Performance	+6.56% +5	.58% +6.83%	+9.16%	+16.6		+31.51%	+121.08%
Performance p.a.	-		+9.18%	+8.0		+5.63%	+4.63%
Sharpe ratio	9.61	0.85 0.79	0.64	0	0.43 -0.11	0.15	0.09
Volatility	12.40%	.38% 8.70%	8.93%	10.5	8% 11.66%	14.09%	13.30%
Worst month	3	.65% -3.65%	-4.07%	-7.1	2% -7.12%	-10.29%	-10.64%
Best month	- 3	.44% 4.14%	4.14%	6.0	4% 6.37%	13.15%	13.15%
Maximum loss	-0.34% -5	.28% -5.28%	-7.85%	-11.4	8% -18.98%	-30.96%	-

Austria, Germany, Switzerland, United Kingdom, Luxembourg, Czech Republic


<sup>1</sup> Important note on update status: The displayed date refers exclusively to the calculation of the NAV.
2 The Mountain-View Data Fund Rating calculates a computative ranking for funds using yield, volatility and trend data. For more information visit MVD Funds Rating
3 Displays the Ethical-Dynamical Ratio calculated according to standard criteria. The maximum value is 100. For more information visit EDA



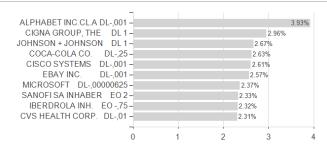


# Nordea 1 - Global Stable Equity Fund - Euro Hedged - E - EUR / LU0278530729 / A0LGS5 / Nordea Inv. Funds

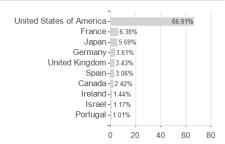
100



## Largest positions



Currencies Countries **Branches** 



20

