



JPMorgan Funds - ASEAN Equity Fund A (acc) - EUR / LU0441852612 / A0X9HA / JPMorgan AM (EU)

Last 09/09/20241	Region		Branch			Type of yield	Type	
23.86 EUR	Asia		Mixed Sectors			reinvestment	Equity Fund	t
■ JPMorgan Funds - ASEAN ■ Benchmark: IX Aktien Südos	tasien	W/m			17.5% 15.0% 12.5% 10.0% 7.5% 5.0% 2.5% 0.0% -2.5% -5.0% -7.5% 10.0% 12.5% 15.0% 17.5% 20.0% -22.5% -25.0% 27.5% -25.0% -27.5% -20.0% -27.5% -2	Risk key figures SRI 1 Mountain-View Fund A A A A Yearly Performat 2023 2022 2021 2020 2019	A	5 6 7 EDA: 78 -4.83% +0.73% +13.75% -8.47% +12.93%
Master data	2021 2022	(Conditions	2024		Other figures		
Fund type	Singl		ssue surcharge		5.00%	Minimum investment	ı	SD 35,000.00
Category			Planned administr. fee		0.00%	Savings plan		00,000.00
Sub category	Mixed S		Deposit fees		0.00%	UCITS / OGAW		Yes
Fund domicile	Luxem	bourg F	Redemption charge		0.50%	Performance fee		0.00%
Tranch volume	(09/09/2024) USD 43.9	9 mill. C	Ongoing charges		-	Redeployment fee		0.00%
Total volume	(09/09/2024) USD 594.4	7 mill.	Dividends			Investment comp	any	
_aunch date	9/4	1/2009					JPMc	rgan AM (EU
KESt report funds		Yes				PO	Box 275, 2012	, Luxembour
Business year start		01.07.						Luxembourç
Sustainability type Fund manager	Pauline Ng, Chang Qi Ong, D Loh, Sta					https://www.jpr	norganassetma	anagement.de
Performance	1M	6N	1 YTD	1Y		2Y 3Y	5Y	Since star
Performance	+8.06%	+9.90%	6 +13.13%	+10.93%	+3.8	3% +14.05%	+14.11%	+238.92%
Performance p.a.	-			+10.96%	+1.8	9% +4.48%	+2.67%	+8.46%
Sharpe ratio	18.38	1.57	7 1.51	0.70	-0	.15 0.09	-0.05	0.3
Volatility	7.92%	11.05%	6 10.71%	10.80%	10.2	9% 10.74%	15.94%	15.10%
Worst month	-	-1.62%	· -1.62%	-5.37%	-5.3	7% -6.13%	-19.26%	-19.26%
Best month	-	4.90%	6 4.90%	4.90%	4.9	0% 4.98%	15.19%	15.19%

Maximum loss

Austria, Germany, Switzerland, United Kingdom, Luxembourg, Czech Republic

-0.86%

-5.41%

-5.41%

-6.83%

-12.79%

-13.72%

-38.37%

¹ Important note on update status: The displayed date refers exclusively to the calculation of the NAV.
2 The Mountain-View Data Fund Rating calculates a computative ranking for funds using yield, volatility and trend data. For more information visit MVD Funds Rating
3 Displays the Ethical-Dynamical Ratio calculated according to standard criteria. The maximum value is 100. For more information visit EDA






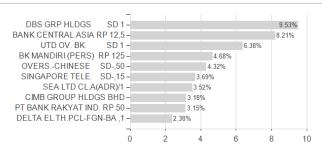
JPMorgan Funds - ASEAN Equity Fund A (acc) - EUR / LU0441852612 / A0X9HA / JPMorgan AM (EU)

Assessment Structure





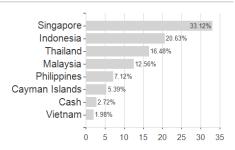
Largest positions

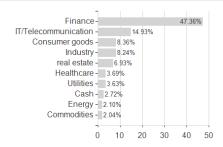


Countries

Branches

Currencies





100

