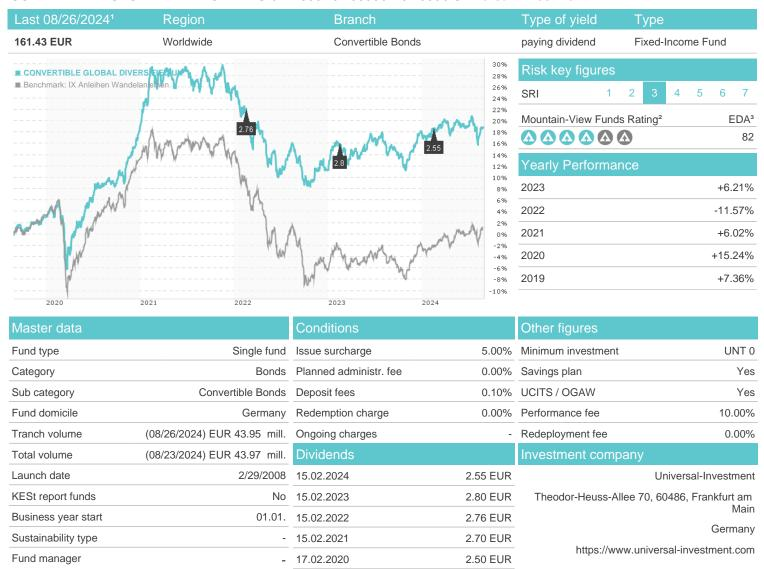




CONVERTIBLE GLOBAL DIVERSIFIED UI / DE000A0M9995 / A0M999 / Universal-Investment



Performance	1M	6M	YTD	1Y	2Y	3Y	5Y	Since start
Performance	+0.57%	+0.54%	+0.58%	+3.55%	+4.11%	-6.49%	+19.07%	+90.05%
Performance p.a.	-	-	-	+3.56%	+2.03%	-2.21%	+3.55%	+3.97%
Sharpe ratio	0.49	-0.54	-0.60	0.01	-0.32	-1.04	0.00	0.07
Volatility	6.89%	4.54%	4.38%	4.34%	4.65%	5.50%	6.01%	6.10%
Worst month	-	-1.60%	-1.60%	-2.64%	-4.01%	-4.01%	-4.67%	-14.07%
Best month	-	1.57%	2.63%	3.36%	4.01%	4.01%	4.67%	6.87%
Maximum loss	-2.56%	-4.21%	-4.21%	-4.21%	-5.64%	-16.45%	-16.45%	-

Germany

¹ Important note on update status: The displayed date refers exclusively to the calculation of the NAV.
2 The Mountain-View Data Fund Rating calculates a computative ranking for funds using yield, volatility and trend data. For more information visit MVD Funds Rating

³ Displays the Ethical-Dynamical Ratio calculated according to standard criteria. The maximum value is 100. For more information visit EDA



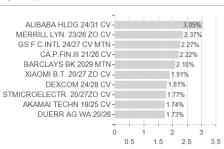


CONVERTIBLE GLOBAL DIVERSIFIED UI / DE000A0M9995 / A0M999 / Universal-Investment

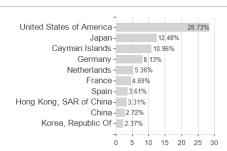
Assessment Structure

Assets Bonds - 97.17% Cash - 2.34% Other Assets - 0.25%

Largest positions



Countries



Issuer Duration Currencies

80

100

