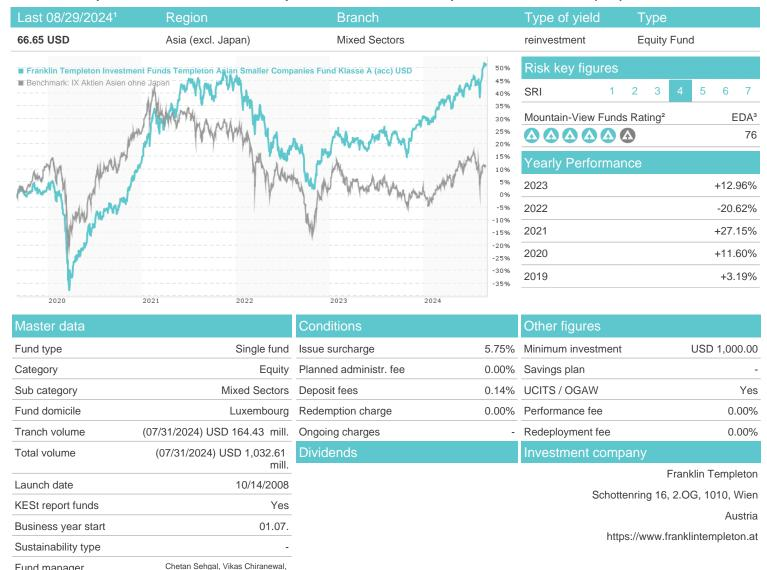




Franklin Templeton Investment Funds Templeton Asian Smaller Companies Fund Klasse A (acc) USD /



Performance	1M	6M	YTD	1Y	2Y	3Y	5Y	Since start
Performance	+4.80%	+11.79%	+15.51%	+22.45%	+27.66%	+7.05%	+52.69%	+566.50%
Performance p.a.	-	-	-	+22.38%	+12.97%	+2.30%	+8.82%	+12.68%
Sharpe ratio	3.98	1.83	1.89	1.74	0.75	-0.08	0.32	0.63
Volatility	17.63%	11.77%	11.14%	10.90%	12.59%	14.37%	16.84%	14.70%
Worst month	-	0.07%	-1.53%	-3.95%	-11.25%	-11.25%	-25.91%	-25.91%
Best month	-	4.93%	4.93%	8.21%	14.95%	14.95%	14.95%	19.35%
Maximum loss	-4.98%	-5.89%	-5.89%	-8.27%	-14.54%	-31.25%	-40.97%	-

Distribution permission

Fund manager

Austria, Germany, Switzerland, United Kingdom, Luxembourg, Czech Republic

¹ Important note on update status: The displayed date refers exclusively to the calculation of the NAV.

² The Mountain-View Data Fund Rating calculates a computative ranking for funds using yield, volatility and trend data. For more information visit MVD Funds Rating

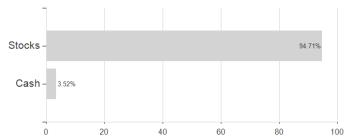





Franklin Templeton Investment Funds Templeton Asian Smaller Companies Fund Klasse A (acc) USD /

3 Displays the Ethical-Dynamical Ratio calculated according to standard criteria. The maximum value is 100. For more information visit EDA







Countries Branches Currencies

