



abrdn SICAV I - Asia Pacific Sustainable Equity Fund, A Acc GBP Shares / LU0231455378 / A0HL28 / abrdn Inv.(LU)

| Tabrid SiCAVI - Asia Pacific ex Japan Mixed Sectors Feinvestment Equity Fund |
|---|
| Benchmark: IX Aktien Asien Izulik ex Japan. 25% SRI 1 2 3 4 5 6 7 |
| Fund type Single fund Issue surcharge 5.00% Minimum investment USD 1,000.00 Category Equity Planned administr. fee 0.00% Savings plan Sub category Mixed Sectors Deposit fees 0.00% UCITS / OGAW Ye Fund domicile Luxembourg Redemption charge 0.00% Performance fee 0.00% Tranch volume (11/14/2024) USD 12.43 mill. Ongoing charges - Redeployment fee 0.00% Total volume (11/14/2024) USD 1,549.25 mill. |
| Fund type Single fund Issue surcharge 5.00% Minimum investment USD 1,000.00 Category Equity Planned administr. fee 0.00% Savings plan Sub category Mixed Sectors Deposit fees 0.00% UCITS / OGAW Ye Fund domicile Luxembourg Redemption charge 0.00% Performance fee 0.00% Tranch volume (11/14/2024) USD 12.43 mill. Ongoing charges - Redeployment fee 0.00% Investment company Total volume (11/14/2024) USD 1,549.25 mill. |
| Sub category Mixed Sectors Deposit fees 0.00% UCITS / OGAW Ye Fund domicile Luxembourg Redemption charge 0.00% Performance fee 0.00% Tranch volume (11/14/2024) USD 12.43 mill. Ongoing charges - Redeployment fee 0.00% Total volume (11/14/2024) USD 1,549.25 mill. |
| Fund domicile Luxembourg Redemption charge 0.00% Performance fee 0.00% Tranch volume (11/14/2024) USD 12.43 mill. Ongoing charges - Redeployment fee 0.00% Total volume (11/14/2024) USD 1,549.25 mill. |
| Tranch volume (11/14/2024) USD 12.43 mill. Ongoing charges - Redeployment fee 0.009 Total volume (11/14/2024) USD 1,549.25 mill. Dividends Investment company abrdn Inv.(LLC |
| Total volume (11/14/2024) USD 1,549.25 mill. Dividends Investment company abrdn Inv.(LLC |
| mill. abrdn Inv.(LU |
| |
| Launch date 3/28/2006 |
| KESt report funds Avenue John F Kennedy 35a, L-1855 Luxembur |
| Business year start 01.10. Luxembour |
| Sustainability type Ethics/ecology www.abrdn.com/de-a |
| Fund manager Asia Pacific Equity Team |
| Performance 1M 6M YTD 1Y 2Y 3Y 5Y Since star |
| Performance -2.76% +2.84% +8.51% +10.00% +0.29% -14.46% +10.62% +217.519 |
| Performance p.a +9.97% +0.15% -5.07% +2.04% +6.39 |
| Sharpe ratio -2.93 0.18 0.50 0.52 -0.21 -0.54 -0.06 0.2 |
| Volatility 10.61% 14.88% 13.66% 13.30% 13.44% 15.07% 16.72% 16.166 |
| Worst month1.83% -3.92% -3.92% -5.56% -8.32% -9.60% -13.579 |
| Best month - 5.28% 5.28% 5.28% 12.49% 12.49% 12.49% 13.09% |
| Maximum loss -3.24% -9.22% -9.22% -9.22% -22.10% -26.52% -33.06% |

Austria, Germany, Switzerland, United Kingdom, Luxembourg, Czech Republic

¹ Important note on update status: The displayed date refers exclusively to the calculation of the NAV.
2 The Mountain-View Data Fund Rating calculates a computative ranking for funds using yield, volatility and trend data. For more information visit MVD Funds Rating

³ Displays the Ethical-Dynamical Ratio calculated according to standard criteria. The maximum value is 100. For more information visit EDA





abrdn SICAV I - Asia Pacific Sustainable Equity Fund, A Acc GBP Shares / LU0231455378 / A0HL28 / abrdn Inv.(LU)

Investment strategy

The Fund invests at least 90% in equities and equity related securities of companies listed, incorporated or domiciled in Asia Pacific countries (excluding Japan) or having significant operations and/or exposure to Asia Pacific countries (excluding Japan). The Fund may invest up to 30% of its net assets in Mainland China equity and equity-related securities, although only up to 20% may be invested directly through QFI regime, the Shanghai-Hong Kong and Shenzhen-Hong Kong Stock Connect programme or by any other available means.

Investment goal

The Fund aims to achieve a combination of growth and income by investing in companies in Asia Pacific countries (excluding Japan), which adhere to the abrdn Asia Pacific Sustainable Equity Investment Approach (the "Investment Approach"). The Fund aims to outperform the MSCI AC Asia Pacific ex Japan Index (USD) benchmark (before charges).




100

Countries Branches Currencies

80

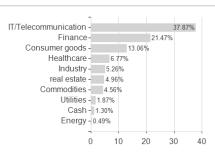
60


40



20

0





10

2