



WI SELEKT D A / DE000A0MS7H9 / A0MS7H / HANSAINVEST

Last 08/23/2024 ¹	Region	Branch			Type of yield	Туре	
42.14 EUR	Worldwide	Mixed fund/fle	Mixed fund/flexible		paying dividend	dend Mixed Fund	
Benchmark: IX Mischfonds flex	2021 2022	0.85	2024	1296 1096 896 696 496 296 096 -296 -496 -696 -896 -1096 -1296	Risk key figures SRI 1 Mountain-View Func A A A A Yearly Performa 2023 2022 2021 2020 2019	Δ	5 6 7 EDA ³ 79 +7.82% -11.48% +2.60% -1.16% +7.74%
Master data		Conditions			Other figures		
Fund type	Single fu	nd Issue surcharge		3.00%	Minimum investment	t	UNT 0
Category	Mixed Fu	nd Planned administr. fee	9	0.00%	Savings plan		Yes
Sub category	Mixed fund/flexil	Deposit fees		0.06%	UCITS / OGAW		Yes
Fund domicile	Germa	Redemption charge		0.00%	Performance fee		10.00%
Tranch volume	(08/23/2024) EUR 21.11 m	nill. Ongoing charges		-	Redeployment fee		0.00%
Total volume	(08/23/2024) EUR 24.59 m	nill. Dividends			Investment comp	pany	
Launch date	12/3/20	07 14.02.2024	1.	.00 EUR		Н	ANSAINVEST
KESt report funds		No 10.02.2023	10.02.2023 0.85 EUF		Kapstadtring 8, 22297, Hamburg		297, Hamburg
Business year start	01.0	09.02.2022	0.	.90 EUR			Germany
Sustainability type		- 10.02.2021	0.	.90 EUR		https://www.ha	nsainvest.com
Fund manager		- 28.01.2020	0.	.90 EUR			
Performance	1M	6M YTD	1Y	2	2Y 3Y	5Y	Since start
Performance	+1.79% +	3.95% +4.58%	+10.49%	+8.80	0% -1.28%	+3.25%	+4.67%
Performance p.a.	-		+10.46%	+4.30	0% -0.43%	+0.64%	+0.27%
Sharpe ratio	5.44	1.61 1.40	2.94	0.	.29 -1.34	-0.69	-0.76
Volatility	3.62%	2.81% 2.64%	2.36%	2.69	9% 2.97%	4.23%	4.29%
Worst month		0.10% -0.10%	-0.10%	-3.37	7% -3.80%	-12.68%	-12.68%
Best month	-	1.00% 2.56%	2.56%	2.56	6% 2.56%	3.93%	6.41%
Maximum loss	-0.57% -	1.10% -1.10%	-1.10%	-5.85	5% -14.80%	-16.05%	-

Germany

¹ Important note on update status: The displayed date refers exclusively to the calculation of the NAV.
2 The Mountain-View Data Fund Rating calculates a computative ranking for funds using yield, volatility and trend data. For more information visit MVD Funds Rating
3 Displays the Ethical-Dynamical Ratio calculated according to standard criteria. The maximum value is 100. For more information visit EDA

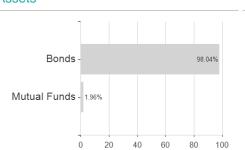




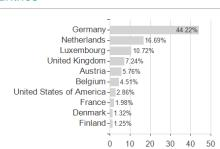
WI SELEKT D A / DE000A0MS7H9 / A0MS7H / HANSAINVEST

Assessment Structure

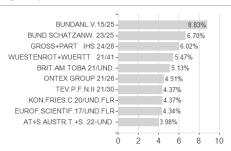




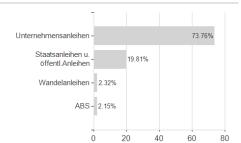
Countries



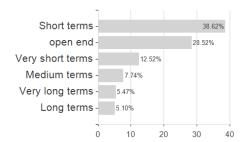
Largest positions



Issuer



Duration



Currencies

