



Janus Henderson Horizon Pan European Absolute Return Fund A1 EUR / LU0264597450 / A0LA5Y / Janus

Last 10/10/2024 ¹	Region		Branch			Type of yield	Туре	
19.95 EUR	Europe		Al Hedgefonds Single Strategy		′	paying dividend Alternative Investm.		Investm.
Benchmark: IX Al opportunisti	Pan European Absolute Return Fuic/directional	IN A1 EU	2023	2024	36% 34% 32% 30% 28% 26% 24% 22% 18% 16% 14% 12% 10% 8% 6% 4% 29% -4% -6% -8% -10%	Risk key figures SRI 1 Mountain-View Fund - Yearly Performat 2023 2022 2021 2020 2019		5 6 7 EDA ³ +4.65% -4.50% +7.74% +5.75% +9.97%
Master data			Conditions			Other figures		
Fund type	Sing	le fund	Issue surcharge		5.00%	Minimum investment		EUR 2,500.00
Category	Alternative Investments		Planned administr. fee		0.00%	Savings plan		-
Sub category	Al Hedgefonds Single Strategy		Deposit fees	0.65%		UCITS / OGAW	OGAW Yes	
Fund domicile	Luxembourg		Redemption charge		1.00%	Performance fee	20.00%	
Tranch volume	(10/10/2024) EUR 10.68 mill.		Ongoing charges		-	Redeployment fee		0.00%
Total volume	(08/30/2024) EUR 217.85 mill.		Dividends			Investment comp	any	
Launch date	12/1/2006		01.10.2012 0.01 EUF		1 EUR		Janus F	lenderson Inv.
KESt report funds	Yes		01.10.2010 0.08		8 EUR	201 Bishopsgate, EC2M 3AE, Londo		3AE, London
Business year start	01.07.		01.10.2009	0.05 EUR		United Kingdor		nited Kingdom
Sustainability type	-		30.09.2009	0.05 EUR			www.janushe	enderson.com/
Fund manager	John Bennett, Robert Schramm- Fuchs		01.10.2007 0.0		3 EUR			
Performance	1M	6	M YTD	1Y	2	2Y 3Y	5Y	Since start
Performance	+2.41%	+2.10)% +9.50%	+13.35%	+18.4	7% +7.14%	+34.98%	+103.71%
Performance p.a.	-			+13.31%	+8.83	3% +2.33%	+6.18%	+4.06%
Sharpe ratio	4.18	0.	13 1.19	1.32	0.	70 -0.12	0.36	0.08
Volatility	7.28%	7.47	7% 7.73%	7.66%	7.99	9% 8.01%	8.05%	10.41%
Worst month	-	-1.80	0% -1.80%	-2.91%	-2.9 ⁻	1% -4.42%	-4.42%	-12.86%
Best month	-	2.55	5% 4.08%	5.76%	5.76	5.76%	5.76%	9.54%
Maximum loss	-1.24%	-3.60	9% -3.60%	-3.66%	-5.96	6% -11.82%	-11.82%	-

Austria, Germany, Switzerland, United Kingdom, Czech Republic

¹ Important note on update status: The displayed date refers exclusively to the calculation of the NAV.
2 The Mountain-View Data Fund Rating calculates a computative ranking for funds using yield, volatility and trend data. For more information visit MVD Funds Rating
3 Displays the Ethical-Dynamical Ratio calculated according to standard criteria. The maximum value is 100. For more information visit EDA





Janus Henderson Horizon Pan European Absolute Return Fund A1 EUR / LU0264597450 / A0LA5Y / Janus

Investment strategy

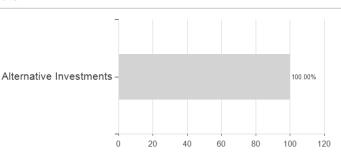
The Fund invests in shares and makes extensive use of derivatives (complex financial instruments) to take both "long" and "short" positions in companies the Investment Manager believes will either rise in value (long positions) or fall in value (short positions) meaning that the Fund may benefit from either scenario. The Fund will hold a significant proportion of its assets in cash and money market instruments as a result of holding derivatives and for when the Investment Manager wishes to take a defensive stance. Conversely, the Fund may also employ "leverage" (so that the Fund can invest a greater amount than its actual value) when the Investment Manager has greater confidence in the opportunities available. At least two-thirds of the exposure to the long and short positions (in aggregate) will be to companies of any size, in any industry, in Europe (including UK).

Investment goal

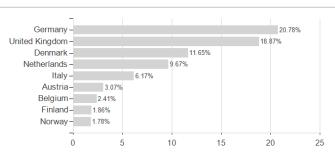
The Fund aims to provide a positive (absolute) return, regardless of market conditions, over any 12 month period. A positive return is not guaranteed over this or any other time period and, particularly over the shorter term, the Fund may experience periods of negative returns.



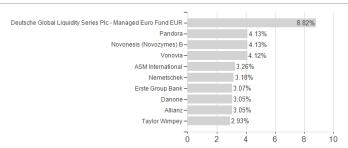




Countries



Largest positions



Branches

