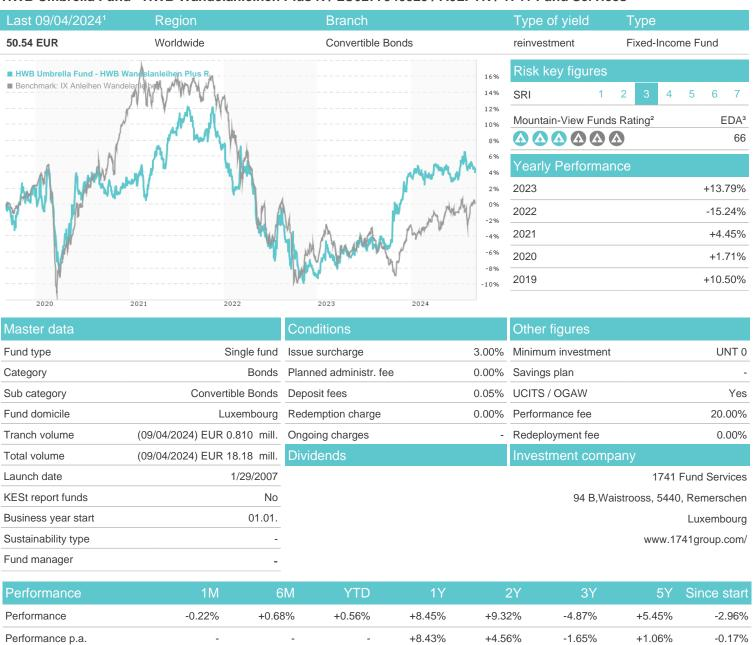




## HWB Umbrella Fund - HWB Wandelanleihen Plus R / LU0277940929 / A0LFYN / 1741 Fund Services



Performance	1M	6M	YTD	1Y	2Y	3Y	5Y	Since start
Performance	-0.22%	+0.68%	+0.56%	+8.45%	+9.32%	-4.87%	+5.45%	-2.96%
Performance p.a.	-	-	-	+8.43%	+4.56%	-1.65%	+1.06%	-0.17%
Sharpe ratio	-1.45	-0.47	-0.57	0.84	0.17	-0.69	-0.31	-0.42
Volatility	4.19%	4.49%	4.65%	5.94%	6.70%	7.42%	7.71%	8.71%
Worst month	-	-1.12%	-1.12%	-1.55%	-3.73%	-4.71%	-8.16%	-17.95%
Best month	-	1.99%	1.99%	4.82%	4.82%	4.82%	4.82%	9.20%
Maximum loss	-1.17%	-2.34%	-2.34%	-2.34%	-6.69%	-19.59%	-19.63%	-

## Distribution permission

Austria, Germany, Luxembourg, Czech Republic

<sup>1</sup> Important note on update status: The displayed date refers exclusively to the calculation of the NAV.

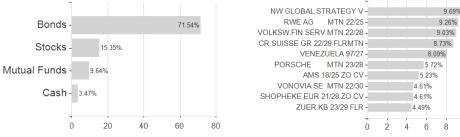
<sup>2</sup> The Mountain-View Data Fund Rating calculates a computative ranking for funds using yield, volatility and trend data. For more information visit MVD Funds Rating

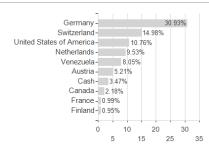
<sup>3</sup> Displays the Ethical-Dynamical Ratio calculated according to standard criteria. The maximum value is 100. For more information visit EDA

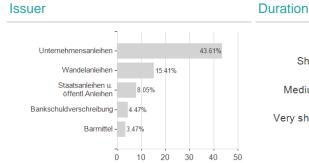


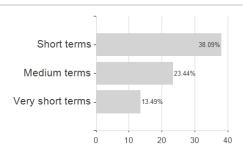
## HWB Umbrella Fund - HWB Wandelanleihen Plus R / LU0277940929 / A0LFYN / 1741 Fund Services

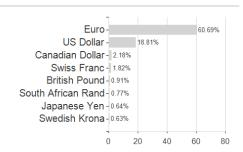
## Assessment Structure Assets Largest positions Countries NW GLOBAL STRATEGY V - 9.65% RWE AG MTN 22/25 - 9.26% VOLKSW.FIN.SERV.MTN.22/28 - 9.03% United States of America 10.76%











Currencies