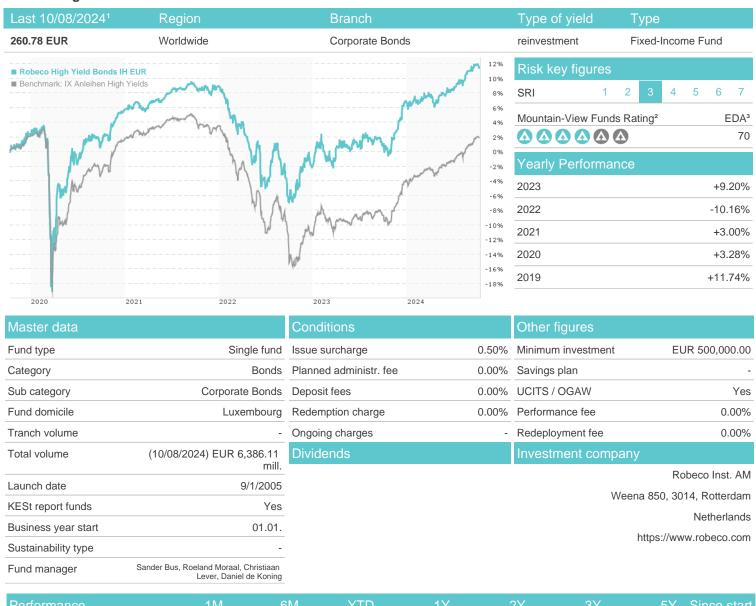




Robeco High Yield Bonds IH EUR / LU0227757233 / A0F61M / Robeco Inst. AM



Performance	1M	6M	YTD	1Y	2Y	3Y	5Y	Since start
Performance	-0.13%	+3.85%	+4.33%	+10.83%	+19.44%	+2.75%	+11.69%	+160.78%
Performance p.a.	-	-	-	+10.86%	+9.31%	+0.91%	+2.23%	+5.14%
Sharpe ratio	-1.90	1.61	0.76	2.09	1.25	-0.42	-0.14	0.19
Volatility	2.55%	2.83%	3.17%	3.65%	4.83%	5.57%	7.53%	9.70%
Worst month	-	-0.96%	-0.96%	-0.96%	-1.50%	-6.28%	-10.91%	-13.77%
Best month	-	1.24%	2.46%	4.21%	4.21%	5.06%	5.83%	8.52%
Maximum loss	-0.51%	-1.23%	-1.77%	-1.77%	-4.47%	-14.67%	-21.80%	-

Distribution permission

Austria, Germany, Switzerland, United Kingdom, Luxembourg, Czech Republic

¹ Important note on update status: The displayed date refers exclusively to the calculation of the NAV.

¹ important note on update status: The displayed date refers exclusively to the calculation of the NAV.

2 The Mountain-View Data Fund Rating calculates a computative ranking for funds using yield, volatility and trend data. For more information visit MVD Funds Rating





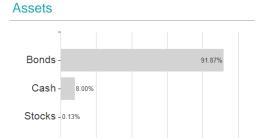
Robeco High Yield Bonds IH EUR / LU0227757233 / A0F61M / Robeco Inst. AM

3 Displays the Ethical-Dynamical Ratio calculated according to standard criteria. The maximum value is 100. For more information visit EDA

Assessment Structure

0

20



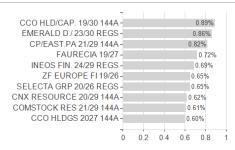
40

60

80

100

Largest positions



Countries



Issuer Duration Currencies

